# VETIVER SYSTEM TECHNOLOGY FOR DAM WALL PROTECTION

Dr. Paul Truong Veticon Consulting Brisbane , Australia <p.truong@Veticon.com.au>

All materials in this document remain the property of Veticon Consulting Pty Ltd. Permission must be obtained for their use. Copyright © 2018

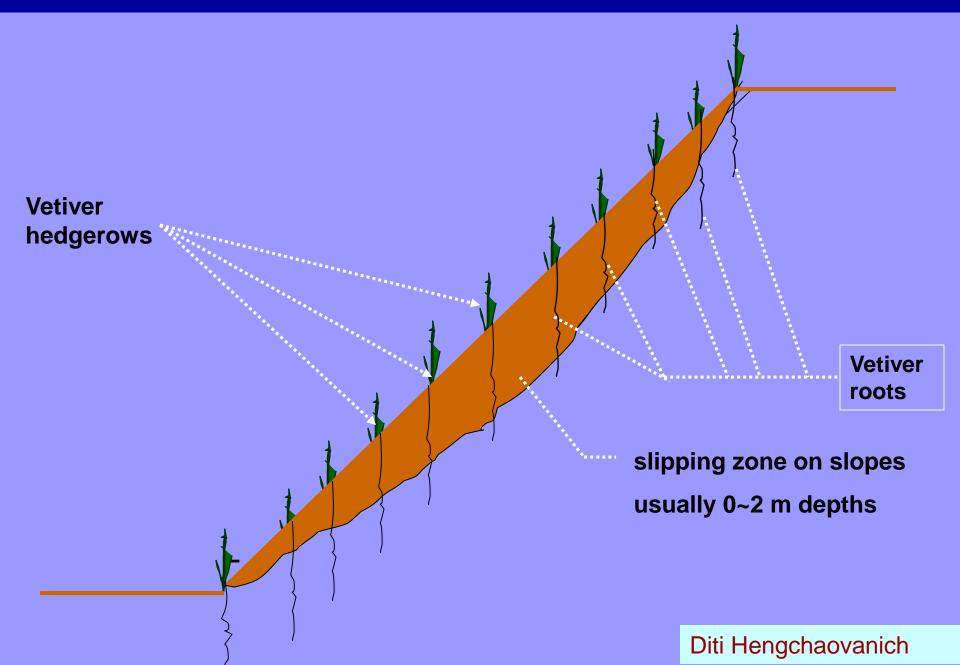
### Deep, extensive and penetrating root system

**Thailand:** One year old with 3.3m deep root system.These roots have a tensile strength equivalent to 1/6 mild steel reinforcement

Australia: One year old, 1.3m and root bound



### Soil stabilisation mechanism by vetiver




### **DAM WALL STABILISATION** Dam wall repaired after cyclone damage



#### There are 3 terraces on this wall, each about 50m high



### **Compactor used to consolidate top soil**



### Long arm excavator to prepare ledges for planting



### Ledges ready for planting






#### Three weeks after planting, watered by long arm water trucks



### Six weeks after planting




### Six weeks after planting on 3 terraces



### **One year after planting**



### Two and half years after planting





### PROTECTING INSIDE WALL FROM WAVE EROSION

Planting at the high water mark on a the wall of a 40ha dam subjected to strong wind during monsoon season



### **Good establishment after 3 months**





Growing vigorously in water on a dam wall in north Queensland

### Mature vetiver on inside wall during dry season



### Mature vetiver on inside wall during dry season



# **Eroded inside wall before vetiver planting. It is now fully protecting from waves action when full**



### Mature vetiver on inside wall during dry season



#### **Eroded inside wall before vetiver planting.**




### **DAM WALL STABILISATION**

## China, South Africa, Portugal

### Guangdong, China



### South Africa



### Portugal

